Grade

PHONICS

Table of Contents

Phonemic Awareness

- 1 Rhyming Words
- 2 Rhyming Words
- 3 Beginning Sounds
- 4 Beginning Sounds
- 5 Beginning Sounds
- 6 Beginning Sounds
- 7 Ending Sounds
- 8 Ending Sounds
- 9 Ending Sounds
- 10 Ending Sounds
- 11 Middle Sounds
- 12 Middle Sounds
- 13 Review
- 14 Review
- 15 Take a Test Drive
- 16 Take a Test Drive

Letter Recognition

- 17 Letter Chart
- 18 Letter Sequence
- 19 Letter Sequence
- 20 Letter Sequence
- 21 Letter Sequence
- 22 Uppercase and Lowercase
- 23 Uppercase and Lowercase
- 24 Uppercase and Lowercase
- 25 Uppercase and Lowercase
- 26 Letter Identification
- 27 Take a Test Drive
- 28 Take a Test Drive

Phonics

UNIT 1

- 29 Beginning b
- 30 Beginning c
- 31 Beginning k
- 32 Beginning m
- 33 Beginning p
- 34 Beginning t
- 35 Short a
- 36 Short e
- 37 Long a
- 38 Long e
- 39 Review
- 40 Review
- 41-42 Put It All Together

UNIT 2

- 43 Beginning h
- 44 Beginning I
- 45 Beginning s
- 46 Beginning z
- 47 Beginning I Blends
- 48 Beginning I Blends
- 49 Short i
- 50 Short o
- 51 Long i
- 52 Long o
- 53 Review
- 54 Review
- 55-56 Put It All Together

Table of Contents

UNIT 3		79	Vowel Diphthongs
57	Beginning d	80	Review
58	Beginning f	81	Review
59	Beginning g	82	Review
60	Beginning n	83–84	Put It All Together
61	Beginning r		
62	Beginning r Blends	UNIT 5	
63	Short u	85	Long a Variations
64	Short oo	86	Long a Variations
65	Long u (u_e)	87	Long e Variations
66	Long u (oo)	88	Long e Variations
67	Review	89	Long i Variations
68	Review	90	Long i Variations
69–70	Put It All Together	91	Long o Variations
		92	Long o Variations
UNIT 4		93	Long u Variations
71	Beginning j	94	Long u Variations
72	Beginning v	95	Review
73	Beginning w	96	Review
74	Letter x	97	Take a Test Drive
75	Beginning y	98	Take a Test Drive
76	Beginning Consonant	99–100	Put It All Together
	Digraphs		Tracking Sheet
77	Beginning Consonant		Answer Key
	Digraphs		TE ADVANTAGE AWARD
78	Vowel Diphthongs	AND QU	IZ CARDS

CREDITS

Concept Development: Kent Publishing Services, Inc.

Written by: Dawn Purney Editor: Carla Hamaguchi

Designer/Production: Moonhee Pak/Terri Lamadrid

Illustrator: Jenny Campbell
Art Director: Tom Cochrane
Project Director: Carolea Williams

Expanded edition. Originally published 2004 as Advantage Phonics Grade 1
© 2004, 2010 Creative Teaching Press Inc., Huntington Beach, CA 92649

Reproduction of activities in any manner for use in the classroom and not for commercial sale is permissible.

Reproduction of these materials for an entire school or for a school system is strictly prohibited.

Introduction

The Ultimate Advantage Phonics Series builds a solid foundation for phonics instruction with expertly written activities that lay the groundwork for reading success.

Take a look at all the ultimate advantages this phonics series offers!

Expert Skill Instruction


Phonemic awareness activities focus on developing the awareness that words make sounds.
 A child's level of phonemic awareness is a key factor in predicting reading success.

 Letter recognition and letter-sound relationship activities help children identify uppercase and lowercase letters and relate them to their individual letter sounds.

 Teaching support at the top of each activity page helps children work independently.

• **Sight words** highlighted throughout the series support fluid recognition of these frequently encountered words that every child must be able to read.

- An expertly designed sequence of phonics activities enables children to immediately transfer phonics instruction to actual reading.
- A Put It All Together mini-book activity at the end of each unit combines all the skills practiced in the unit in an authentic reading situation.
- A comprehensive answer key makes checking answers quick and easy.



Introduction

Motivational Format

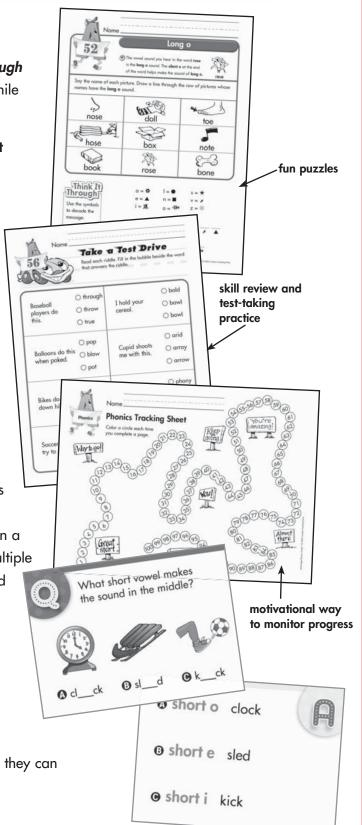
- Enhanced features like the Get Ahead
 problem-solving puzzles and Think It Through
 brainteasers stimulate children's interest while
 building essential skills.
- The Ultimate Advantage character mascot helps introduce each letter.
- A tracking sheet allows children to track their progress as they work their way from activity 1 to 100.
- An award certificate recognizes children's completed progress and rewards their achievement.

Built-In Assessment

- Unit reviews with mixed-skill practice ensure mastery of key skills before moving on to new instruction.
- Test preparation practice modeled after national standardized and proficiency tests appears at the end of each unit. These Take a Test Drive pages provide practice in a variety of test-taking formats, including multiple choice and short response, in order to build children's test-taking confidence.

Ultimate Advantage Quiz Cards

- Engaging two-sided cards with short, fun questions and answers extend the workbook's phonics instruction and reinforce learning.
- Play options accompany the quiz cards so they can be used independently or with a partner.





Name

Rhyming Words



Words that rhyme have the same ending sound.





coat

Name the picture in the box. Circle the picture beside it whose name rhymes.












































Name

Rhyming Words

Name the picture on the left. Draw a line to a picture on the right whose name rhymes.





Name

Letter Identification

Read the sentence. Circle each **O** and **o**. Underline each S and s.



"One plus one is two," said Sam.



The sofa sags to the floor.



Sara and Otto love walking on Sundays.

Read the sentence. Circle the L or I in each. Underline the T or t in each.



Listen to Lee and Tom laugh.



Look at the plane land.



Tyler loves his tart lollipop.

Name
§ 27
Se lo min

Take a Test Drive

Look at the letter in the box. Fill in the bubble below the matching letter.

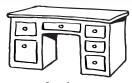
В	b	D	d	C	S	е	С
		\bigcirc	\circ		0	\bigcirc	\bigcirc
F	+	f	T	I		j	i
	O	<u> </u>	0		O	<u> </u>	<u> </u>
n	\bigvee	1 N	U	р	q	P	R
	0	0	0	·	0	0	0
q	J	G	a	\bigvee	\bigvee	U	W
J	0	\bigcirc	0		0	\bigcirc	\bigcirc
T	i	I	+	k	d	b	K
)	\bigcirc	0		0	\bigcirc	0



Name _____


Beginning d

The word **desk** begins with the letter **d**.



desk

Look in the toy box for items whose names begin with the letter **d.** Color them. Circle the names of the items you found in the word box. Be careful—you will not find pictures for all the names.



doll dog deer duck door desk dish dark




Beginning f

The word fist begins with the letter **f.**



Say the name of the picture. Find the name hidden in the letters below the picture. Draw a box around the name.



fishbrw



xfiveqm



firepnt



grsfan





gkjfin



fenceqod



brafox

What letter does each name begin with?



Put It All Together



I hear a sound. Is it a chick?



No. It is a phone.



I hear a sound. Is it the sea?



No. It is a jet.



How did you do? Complete the sentence.

__p and



eer



Long a Variations

The **long a** sound you hear in these words can be spelled many different ways.

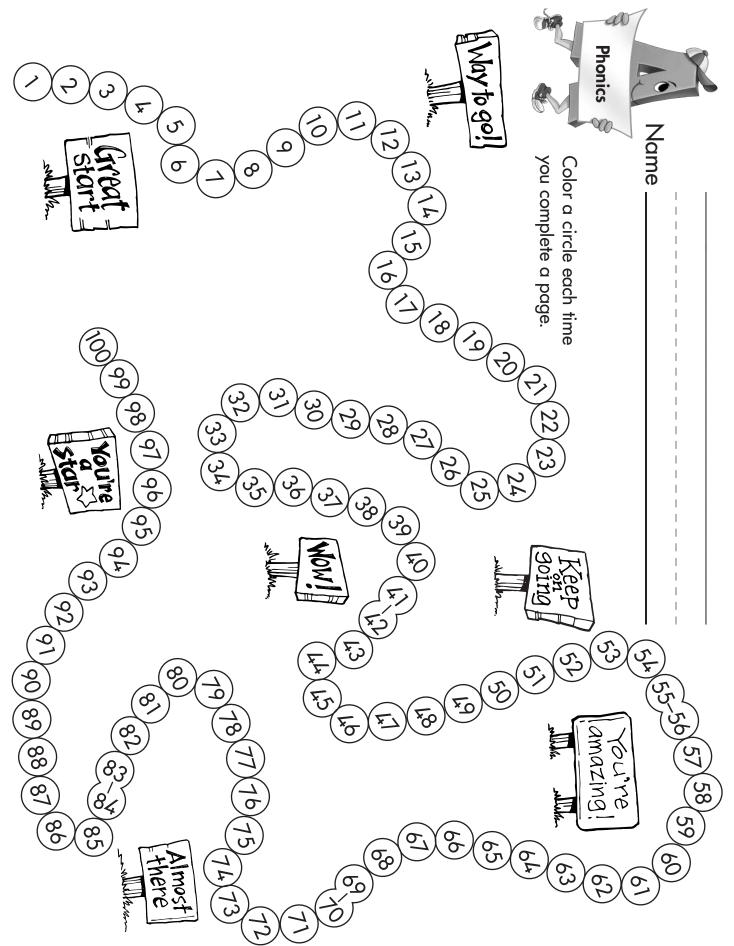
table

Say the name of the picture in the box. Circle its name.



Say the name of the picture. Circle each word in which the **long a** sound is spelled the same as the name of the picture.

ESS tray	may	try	play	tall
snail	aid	sail	radio	nap
apron	clay	tomato	read	tap





Quiz Cards

Tear apart the Ultimate Advantage Quiz Cards on the following pages to test your phonics knowledge! Quiz yourself or a friend.









Find the rhyming words.



≯

- flat fad bat **@**
- pad mad © rat



Find the letter pairs.



Find the letter pairs.

- (3)

Ω,

(3)



What letters are missing?







E N

uck



Which word does not rhyme?

- <u>je</u>, met best
- band sat sand <u>@</u>
- slit fin ŧ **(3**



I begin with **cr** and end

I begin with **ch** and end

with **r**. What am I?

with **n**. What am I?

I begin with **f** and end with sh. What am I?











