Spanish-English

REM 928B

A TEACHING RESOURCE FROM





©2006

Copyright by Remedia Publications, Inc. All Rights Reserved. Printed in the U.S.A.

The purchase of this product entitles the individual teacher to reproduce copies for classroom use. The reproduction of any part for an entire school or school system is strictly prohibited.

To find Remedia products in a store near you, visit:

www.rempub.com/stores

Remedia Publications, Inc.

15887 N. 76^{III} Street • Suite 120 • Scottsdale, AZ • 85260

Spanish-English Flash Cards 1

This set of Spanish-English Flash Cards is intended for Spanish-speaking as well as English-speaking students. Pictures of objects and concepts familiar to most students were carefully selected to promote learning.

The 120 pictures presented on these flash cards are printed in black and white. The teacher may want to add color to the illustrations and laminate the flash cards for durability. The name of each object is printed in both Spanish and English and the phonetic spellings are given as well to help teach proper pronunciation.

Please note: The months of the year have been depicted by various activities and holidays that most students will associate with each month. For example: A snowman is used as an illustration for January; a turkey for the month of November; a boy flying a kite for the month of March.

In the same way, the seasons of the year are depicted by weather scenes such as rain, sunshine, wind and leaves, etc.

The teacher may wish to label these cards "Months" and "Seasons" to avoid confusion.

Suggested Uses:

Have students identify and describe the object pictured. Help associate the picture with the word on the back of the card. Use the phonetic spelling to help the students pronounce the word correctly. Encourage repetition of the word.

The flash cards may be grouped into categories; i.e., animals, at the beach, months, etc. Have students group by pictures, then by words as skills improve. (**Note:** The flash cards in this set correspond with the activity pages in Spanish-English Unit 1 [order Item #928A]. Words in the unit already have been put into categories.)

Use the flash cards to play matching games. Write the words (both Spanish and English) on small cards. Have students match pictures to word cards.

These flash cards are an excellent teaching tool that can be used for individual or small group settings and as an addition to your learning centers. They also offer a variety of opportunities for cooperative learning.

TO MAKE FLASH CARDS

MEASURE 4-1/4" FROM LEFT EDGE TO CENTER OF EACH SHEET. CUT VERTICALLY.

MEASURE 3-11/16" FROM TOP OF EACH CARD. MAKE HORIZONTAL CUT. REPEAT

3-11/16" MEASUREMENT AND MAKE FINAL HORIZONTAL CUT. YOU WILL HAVE SIX

FLASH CARDS.

airplane

ār'-plan

axe aks

el avión

el a-bee'-on

el hacha

el ah'-chah

April

ā'-pral

baseball

bās'-bôl

abril

a-breel'

el béisbol

el bays'-bol

August

ô'-gast

basketball


bas'-kit-bôl


agosto

a-goss'-to

el baloncesto


el ba-lone-ses'-to













beach chair bech cher **boat** bōt

la tumbona lah toom-bone'-ah el barco el bar'-co

bear bār **boxing** bok'-sing

el oso el oh'-so

el boxeo el bok-se'-o

bicycle bi' sik-el

bridge *brij*

la bicicleta lah bee-see-kle'-ta

el puente el pu-en'-te

