# **Skill Centers**

# CONTRACTIONS

**REM 01A** 

Cover Design by: Meg Turecek

### A TEACHING RESOURCE FROM



©2007

Copyright by Remedia Publications, Inc. All Rights Reserved. Printed in the U.S.A.

The purchase of this product entitles the individual teacher to reproduce copies for classroom use. The reproduction of any part for an entire school or school system is strictly prohibited.

To find Remedia products in a store near you, visit:

#### www.rempub.com/stores

Remedia Publications, Inc. 15887 N. 76 $^{\text{\tiny IM}}$  Street • Suite 120 • Scottsdale, AZ • 85260





This product utilizes innovative strategies and proven methods to improve student learning. The product is based upon reliable research and effective practices that have been replicated in classrooms across the United States. Information regarding the research basis is provided on our website at www.rempub.com/research

1

## **Contraction Action Skill Center**


Remedia Skill Centers have been designed to give students an alternative practice in developing specific skills. This skill center will help students learn to form contractions.

#### **Contents**

- 1. Pre/Post Test for assessing skill levels (page 5).
- 2. Class Record to track student completion of activities (page 6).
- 3. Student Contract for students to keep track of completed activities (page 7).
- 4. Five (5) Hands-On Folder Activities ready to assemble. Each includes:
  - a. Cover Art to be colored, cut out and glued on front of folder.
  - b. Manipulative Shapes to be colored, cut out, and laminated.
  - c. Record Sheets: to be duplicated for students to record the results of each activity as they complete it (pp. 11, 15, 20, 25, 29).
- 5. Seven (7) Supplemental Practice Pages to be used for reinforcement, enrichment and assessment (pages 30-36).
- 6. Teacher Provided Materials:
  - 5 legal size folders
  - 10 spring clothespins
  - 48 Velcro spots
  - 5 resealable sandwich bags

## **Using the Contraction Action Skill Center**

This skill center will be used most effectively when set up in a quiet corner so students may work independently, following instruction.



- 1. Prepare the Activity Folders (5 legal size folders, teacher provided).
  - a. Place cover art (pp. 8, 12, 16, 21, 26) on front. Label the folder (see page 3).
  - b. Put two pockets inside folder.(The bottom part of a manila envelope works well.)
- Duplicate student contract (one per student).
   As students complete each activity, they should color the corresponding space on the contract.
- Duplicate record sheets (pp. 11, 15, 20, 25, 29 one per student).
   As students complete record sheets, they should place the sheets in a designated place for the teacher to review.
- 4. Prepare the manipulatives for each activity.
- 5. In order for the center to be self-checking, complete a corresponding answer key for each record sheet and make it available as students complete each activity.

### **Contraction Action Skill Center**

Following is a list of words from which the contractions used in this center are made

| A - Rocket   | B - Helicopter  | C - Race Car   | D - Sailboat  | E - Roller Blade                              |
|--|---|--|---|---|
| I will he will she will we will they will you will it will that will this will what will | are not can not could not did not do not does not had not has not have not is not was not were not will not would not | I have you have we have they have I would you would she would he would they would we would who would would hould | he is she is it is here is where is that is what is there is when is who is | I am you are we are they are what are why are |

### **Contraction Action Answer Key**

Pre/Post Test: 1) aren't 2) I've 3) you'll 4) there's 5) we've 6) he'd 7) it's 8) haven't 1) she will 2) here is 3) you are 4) they have 5) had not 6) who would 7) do not 8) I am 1) they'll 2) won't 3) who's 4) would've 5) Why're

A-will/Record Sheet: 1) you'll 2) she'll 3) that'll 4) this'll 5) what'll 6) they'll 7) we'll 8) it'll 9) he'll 10) I'll

B-not/Record Sheet: 1) does not 2) can not 3) have not 4) had not 5) did not 6) will not 7) are not 8) was not 9) is not 10) has not 11) would not 12) could not 13) do not 14) were not

C-have, would/Record Sheet: 1) I have 2) you have 3) we have 4) they have 5) I would 6) you would 7) she would 8) they would 9) he would 10) we would 11) who would 12) would have

D-is/Record Sheet: 1) he is 2) what is 3) where is 4) when is 5) here is 6) it is 7) there is 8) that is 9) who is 10) she is

E-am, are/Record Sheet: 1) I am 2) you are 3) we are 4) they are 5) what are 6) why are

Page 30: when's, haven't, you're, I've, he'd, that'li

Page 31: they'll, can't, here's, you'll, isn't, We're, He's, I've, they'd, hasn't 1) He's 2) they'll/you'll 3) isn't 4) We're 5) they'll/you'll 6) hasn't

Page 32: 1) We'd 2) It's 3) won't 4) What're 5) They'll 6) aren't 7) They've 8) You're 9) Didn't 10) We're

Page 33: I will, you will, they will, we will, it will, he will, that will, why will, this will, who will

Page 34: they're, that's, it's, we're, she's, I'm, you're, who's

Page 35: Suggested answers, some may vary: 1) didn't 2) won't 3) aren't 4) doesn't 5) won't 6) hadn't 7) isn't

Page 36: aren't/are not, haven't/have not, didn't/did not, can't/can not, wasn't/was not, don't/do not 1) aren't 2) doesn't 3) didn't 4) isn't 5) won't 6) can't

| Name    |  |
|---------|--|
| 1441110 |  |

|     |                               | •                 |        |                |           |
|-----|-------------------------------|-------------------|--------|----------------|-----------|
| Re  | ad the two words. Write th    | e contraction.    |        |                |           |
| 1.  | are not                       | 5.                | we     | e have         |           |
| 2.  | I have                        | 6.                | he     | would          |           |
| 3.  | you will                      | 7.                | it i   | is             |           |
| 4.  | there is                      | 8.                | ha     | ive not        |           |
| Re  | ad each contraction. Write    | the two words us  | ed to  | o make it.     |           |
| 1.  | she'll                        |                   |        |                |           |
| 2.  | here's                        |                   |        |                |           |
| 3.  | you're                        |                   |        |                |           |
|     | they've                       |                   |        |                |           |
| 5.  | hadn't                        |                   |        |                |           |
| 6.  | who'd                         |                   |        |                |           |
| 7.  | don't                         |                   |        |                |           |
| 8.  | l'm                           |                   |        |                |           |
| Wri | ite the contraction to finisl | n each sentence.  |        |                |           |
|     | She said                      |                   | to th  | e party later. |           |
|     | they w                        | ill               |        |                |           |
| 2.  | Jeffwill not                  | be in school      | ol tor | morrow.        |           |
| 3.  | Do you knoww                  | ho is             | oing   | to the game?   |           |
| 4.  | lwould have                   | been here soo     | ner,   | but my car br  | oke down. |
| 5.  |                               | _ those people lo | okin   | g up in the sk | y?        |
|     | Why are                       |                   |        |                |           |

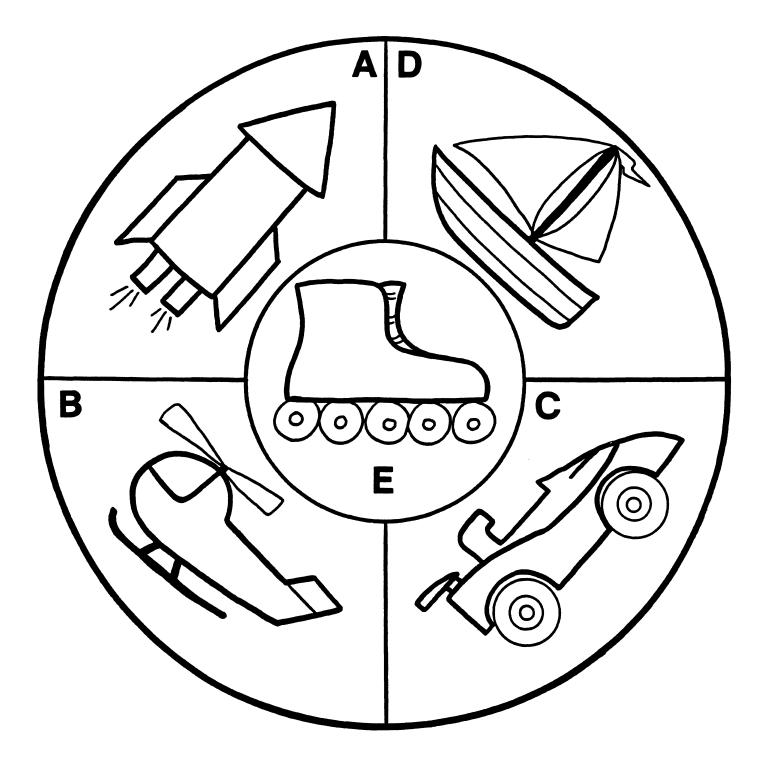
## **Contraction Action Class Record**

| Student<br>Name | Pre-Test<br>Score<br>Possible 21 | Rocket<br>A - will | Helicopter<br>B - not | Race Car<br>C - have,<br>would | Sailboat<br>D - is | Roller Blade<br>E - are, am | Post-Test<br>Score<br>Possible 21 |
|-----------------|----------------------------------|--------------------|-----------------------|--------------------------------|--------------------|-----------------------------|-----------------------------------|
|                 |                                  |                    |                       |                                |                    |                             |                                   |
|                 |                                  |                    |                       |                                |                    |                             |                                   |
|                 |                                  |                    |                       |                                |                    |                             |                                   |
|                 |                                  |                    |                       |                                |                    |                             |                                   |
|                 |                                  |                    |                       |                                |                    |                             |                                   |
|                 |                                  |                    |                       |                                |                    |                             |                                   |
|                 |                                  |                    |                       |                                |                    |                             |                                   |
|                 |                                  |                    |                       |                                |                    |                             |                                   |
|                 |                                  |                    |                       |                                |                    |                             |                                   |
|                 |                                  |                    |                       |                                |                    |                             |                                   |
|                 |                                  |                    |                       |                                |                    |                             |                                   |
|                 |                                  |                    |                       |                                |                    |                             |                                   |
|                 |                                  |                    |                       |                                |                    |                             |                                   |
|                 |                                  |                    |                       |                                |                    |                             |                                   |
|                 |                                  |                    |                       |                                |                    |                             |                                   |
|                 |                                  |                    |                       |                                |                    |                             |                                   |
|                 |                                  |                    |                       |                                |                    |                             | •                                 |
|                 |                                  |                    |                       |                                |                    | <u> </u>                    |                                   |
|                 |                                  |                    |                       |                                |                    |                             |                                   |
|                 |                                  |                    |                       |                                |                    |                             |                                   |
|                 |                                  |                    |                       |                                |                    |                             |                                   |
|                 |                                  |                    |                       |                                |                    |                             |                                   |
|                 |                                  |                    |                       |                                |                    |                             |                                   |
|                 |                                  |                    |                       |                                |                    |                             |                                   |
|                 |                                  |                    |                       |                                |                    |                             |                                   |
|                 |                                  |                    |                       |                                |                    |                             |                                   |
|                 |                                  |                    |                       |                                |                    |                             |                                   |
|                 |                                  |                    |                       |                                |                    |                             |                                   |
|                 |                                  |                    |                       |                                |                    |                             |                                   |

## **Contraction Action Contract**


Name \_\_\_\_\_ Date started: \_\_\_\_\_

Date finished:



#### **Directions**

- 1. Lay out rockets in order.
- 2. Lay out clothespins.
- 3. Find a rocket with the two words that match the contraction on a clothespin.
- 4. Clip the clothespin to the rocket.
- 5. Fill in the record sheet to show the contraction you put on each rocket.



8

Cut out numbered rockets and

Write contractions (pg. 4, list A) on flat side of spring clothespins.

Store clothespins in sandwich bag.

place in pocket.