Essential Vocabulary SUPERMARKET WORDS

REM 931A

EDITED BY: Marcella Hines LAYOUT & DESIGN BY: Christina Farris

A TEACHING RESOURCE FROM





©2010 Copyright by Remedia Publications, Inc. All Rights Reserved. Printed in the U.S.A. with 100% new wind energy.



The purchase of this product entitles the individual teacher to reproduce copies for classroom use. The reproduction of any part for an entire school or school system is strictly prohibited.

> To find Remedia products in a store near you, visit: www.rempub.com/stores

> Remedia Publications, Inc. 15887 North 76[™] Street • Suite 120 • Scottsdale, AZ • 85260



This product utilizes innovative strategies and proven methods to improve student learning. The product is based upon reliable research and effective practices that have been replicated in classrooms across the United States. Information regarding the research basis is provided on our website at www.rempub.com/research

INTRODUCTION

Shopping at the supermarket isn't necessarily a popular activity for students, but it is a necessary one. As students grow older, they gain more responsibilities, responsibilities which may include helping with the family grocery shopping or shopping for groceries on their own. In order to successfully navigate around the supermarket, though, students need to understand the parts of a supermarket and which items can be found where.


Supermarket Words features 216 words of items that students may find in a supermarket. Activity pages emphasize word pronunciation, spelling, phonics, definitions, and identification. A pre/post-test is included to determine students' knowledge of supermarkets before and after completing the lessons. As students work their way through the book and its exercises, they will gain knowledge that will allow them to become more confident and independent when shopping at the supermarket. Students may find using a dictionary with some of the activities helpful.

Supermarket Words is written at a grade 3-4 reading level. It is designed for use in grades 4-12.

CONTENTS

Grocery Words	1-2
Bakery Words	3-4
Produce – Vegetables	5-6
Produce – Fruit	7-8
Meat & Seafood	9-10
Dairy Products	11-12
Frozen Foods	13-14
Packaged Goods/Snacks	15-16
Canned Goods	17-18
Baking Items	19-20
International Foods	21-22
Condiments	23-24
Spices	25-26
Beverages	27-28
Household Products	29-30
Pet Supplies	31-32
Personal Care	33-34
Pharmacy	35-36
Review	37-41
Pre/Post-Test	42
Answer Key	43-46


discount checkout aisles groceries ripe	cashier label basket receipt coupons
ripe cart	coupons weekly ad



Read each description. Then write the grocery word being described on the line.

1.	food and other items found at a grocery store	
2.	wheeled vehicle for putting groceries in	
3.	amount taken off the regular price	
4.	printed tickets that can be used to pay less for something bought	
5.	walkways between two sections	
6.	a written statement saying that money has been paid	
7.	fully grown and developed	
8.	handheld container for groceries	
9.	where groceries are scanned and paid for	
10.	papers showing what is on sale	
11.	person who receives money for groceries	
12.	item on groceries that gives ingredients and nutritional information	

checkout label aisles basket groceries receipt	
ripe coupons cart weekly ad	



Read each sentence. Then write the correct grocery word on the line.

1.	Jake walked up and down these looking for the food on his list.	
2.	Chloe looked at this to see what was in the can of soup.	
3.	Harriet looked in these papers to see what was on sale.	
4.	Lila stood in line at this waiting to pay.	
5.	Tori pushed this around and filled it with groceries.	
6.	When Roan saw that the bananas were green, he knew they were not this.	
7.	Julie handed this person money for the groceries.	
8.	After ringing up her groceries, the man handed Alex this paper.	
9.	Pat only had a few groceries to get, so he grabbed this item to hold in his hand.	
10.	Karen clips these out every week so she doesn't pay as much for groceries.	
11.	This was \$2.00 off the regular price.	
12.	Hank went to the supermarket to pick	

up these.

Name _____



Use the words to answer the fol	lowing questions.	Each word will be used
only once.	-	

Which item can you spread cream cheese on?
--

2. Which item looks like a cupcake without frosting?_____

3. Which item is a white bread with thick crust? _____

4. Which item do you use with hamburgers and hot dogs?_____

5. Which item do you usually make sandwiches with?_____

6. Which item is another word for "baked goods"?_____


7. Which items are usually eaten as desserts?

8. Which frosted item can be a breakfast food?

9. Which items are small pieces of bread?

10. Which is a common snack in Britain?

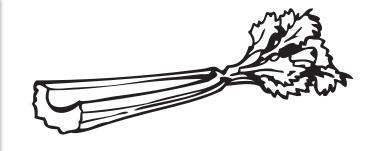
rolls French bread	cookies donuts
bagels	buns
pastries	pies
bread	scones
biscuits	muffins



Read each sentence. Then fill in the blank with the correct bakery word.

- 1. Naomi asked for two ______ with pink frosting and sprinkles.
- Midge made a sandwich with two slices of whole wheat _____.
- 3. Iris realized she didn't have ______ to put the hamburgers on.
- 4. Lori picked up a pack of ______ and a tub of cream cheese.
- 5. Roxy decided to serve ______ with raisins at her tea party.
- 6. Peter used his piece of ______ to get up the last bit of sauce in his bowl.
- 7. Cara asked her husband to pick up dinner _____ on his way home from work.
- 8. The store filled with the smell of chocolate chip ______ fresh out of the oven.
- 9. Josh watched the baker fill the crusts of the _____ with pumpkin filling.
- 10. The blueberry ______ were a big hit at the office meeting this morning.
- 12. Greg cut open the hot ______ and spread butter on their soft insides.

celery	cucumbers
broccoli	squash
lettuce	corn
carrots	tomatoes
onions	green beans
potatoes	zucchini



Read each riddle. Then write the vegetable being described on the line.

- 1. I am orange and grow underground.
- 2. I am yellow and grow in "ears."
- 3. I am red and have seeds.
- 4. I am a starchy spud.
- 5. I am green and look like a tree.
- 6. I am able to make you cry.
- 7. I am green and related to squash.
- 8. I am leafy and go in salads.
- 9. I am related to pumpkins.
- 10. I am the long, green stems of a plant.
- 11. I am green and come in pods.
- 12. I am green on the outside and white on the inside. I am used to make pickles.

©Remedia Publications

What Am I?